Digital Resources on DIKSHA for Teaching, Learning and Assessment

Central Institute of Educational Technology, NCERT

What do we understand by Digital Resources

Digital Resources are e-text, video, audio/voice narration, music, sound effects, images and graphics; singly or in combination to create a fictional or non fictional media or multimedia narration.

TEACHER COURSES

Contextualized digital courses for supporting teachers in their professional development





QUIZZES

An interactive test of knowledge, as a time bound competition between students.

LESSON PLAN

Lesson plan is a structured outline of a given topic/unit/chapter to be taught in any given day. Lesson plan aids to streamline teaching and create an engaging learning experience.





IMAGES

Pictures, drawings or photographs to explain concepts and non-local contexts.

ACTIVITIES

Engaging games or exercises to test and increase cognition.





VIDEO & AUDIO CLIPS

To help explain difficult concepts creatively and innovatively.



INTERACTIVE GAMES

Engaging games or exercises to test and increase cognition.

ASSESSMENT

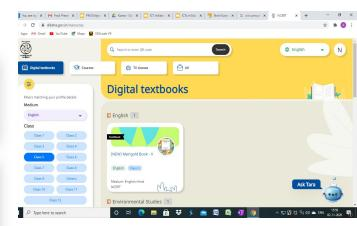
An evaluation to gauge the level of understanding of any given topic/ chapter/unit. Assessments help teachers improve the overall learning experience.



WORKSHEETS

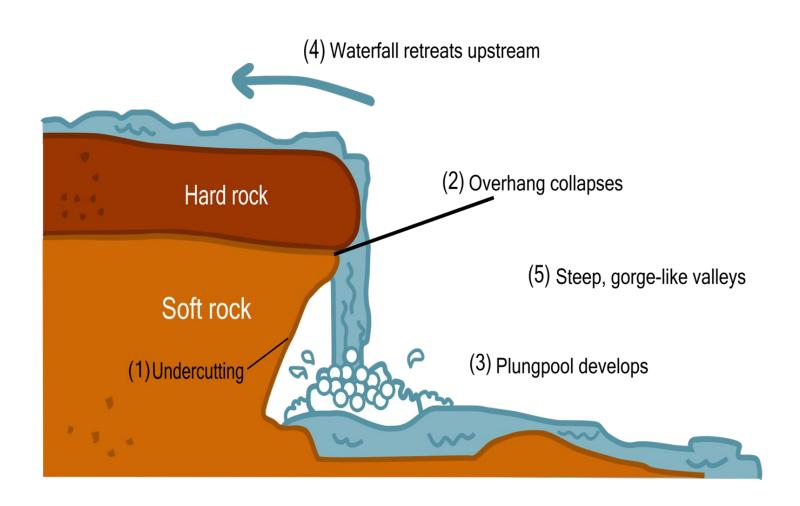
A set or questions or tasks put together to assess the understanding of any particular topic/unit/chapter.

DIKSHA



https://diksha.gov.in/





Black-Winged Stilt



INDIA POSTAGE

le.1

D\$1.02

तव न जाने हृद्य प्रम पुन कापी दिवापि जाविष निर्धुण । तपति बलीय । — अयु नला Go to S

NOTA SELUCITY DREASE

of postage stamps

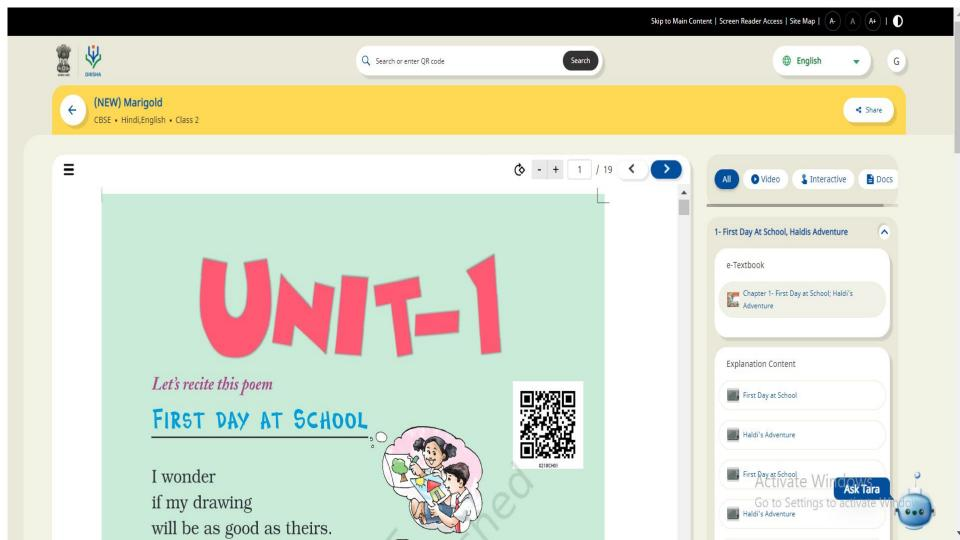
Date (s) of Issue: 2nd February 1963



Description: This Commemorative stamp has been released by Indian Posts & Telegraph Department, Government of India on 2nd February 1963to commemorate Poet Kaladasa. Originally Stamp was Designed for India-UK Airmail. The scene from the Sakuntala is a painting of Raja Ravi Verma; it depicts the incident of her writing a love-letter to her beloved Dusyanta in the midst of the sylvan beauty of the hermitage of her adopted father, the sage Kanva. The Hindi shloka given in stamp and its translation is:

तव न जाने हर्दयं मम पुनः कामो दिवापि रात्रिमपि! निर्घण तपति बलीयस्त्वयि व्रतमनोरथाया अंगानि !!

Thy heart I know not but day and night; 'o cruel one' love vehemently inflames the limbs of me



Vocational Education TB

Employability skills - https://bit.ly/3tWvhcT

Microirrigation Technician - https://bit.ly/3rlj4pq

Courses

Administrator, Parent, Student, Teacher

Catch the Rain

https://diksha.gov.in/explore-course/course/do 31342709489786880011787

COVID 19 - Responsive Behaviour

https://diksha.gov.in/explore-course/course/do_3134454860039536641827

Cyber Hygiene Practices: Personal Digital Devices

https://diksha.gov.in/explore-course/course/do 3134454868251934721836



Subject: Environmental Studies | Class - 3

Worksheet 1

EVS 6.1. Identifies simple observable features (eg. shapes, colour, texture, aroma) of leaves, trunk and bark of plants, animals and birds in immediate surroundings.

Q1. Identify the picture.



2.	How do	you feel	when	you to	ouch a	young	leaf?

Name the colour of leaves you have seen.

Ans.

3. Name the color of leaves you have seen?

Ans. _____

Q4. Identify the picture.



Ans.

Q5. Bark is the outer part of

Assessment Items

Subject: Environmental Studies Class - 3

EVS 6.1. Identifies simple observable features (e.g. shape, colour, texture, aroma) of leaves, trunk and bark of plants animal and birds in immediate surroundings.

- Q.1 Which of the following does not have seeds?
 - Brinjal
 - Potato C. Tomato
 - D. Lady Finger
- Q.2. Which of the following will you not buy by counting the number of fruits?
 - Oranges Banana
 - C. Muskmelon

A. Oranges

- D. Grapes
- Q.3 The thick outer layer of the trunk of a tree is
- Q.4 Which of the following vegetables has seed inside it?

B. Bark

- A. Pumpkin B. Cauliflower C. Peelings
- Q.5 Look for objects which have patterns of leaves and flowers on them in your house. Write their names.

C. Peelings







Byte Size Videos

THANK YOU